

EA-ZLK-QA-5M-150 SERIES

Energy America 10BB Half-Cell Bifacial Double Glass Monocrystalline PERC PV Module

485W | 490W | 495W | 500W | 505W



Excellent Cells Efficiency

9BB technology decreases the distance between bus bars and finger grid line which is a benefit to power increase

Better Weak Illumination Response

More power output in weak light condition, such as haze, clouds, and early morning

Anti PID

Limited power degradation caused by PID effect is guaranteed under strict testing condition for mass production

High Wind & Snow Resistance

5400 Pa Snow Load | 2400 Pa Wind Load

30 Years Power Warranty

After 30 years our solar panel keeps at least 80% of its initial power output

Bifacial Technology

Enables additional energy harvesting from rear side (up to 25%)

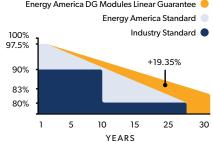
Durable Materials

Advanced manufacturing technology minimizes chances of micro-cracks resulting from impact or heat

Ruggedized Construction

Built to withstand real-world conditions. Rated for heavy snow loads up to 5400 Pa and wind loads up to 2400 Pa


































Since 2013, EA products have been constantly contributing clean energy to our planet. As a globally recognized innovator, our success in production, technological development, quality control, and product performance distinguishes EA as one of the most reliable solar companies in the world. Designed in the United States for global applications, reliability content and industry protection leading at 30 years product and power warranty. Compatible countries include Northern & Latin America, Asia South Pacific, Middle East, African Region, and Indian Territory.

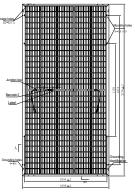
EA-ZLK-CA-5M-150 SERIES



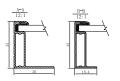


DIMENSIONS (MM)







Back View



I-V CURVES OF PV MODULE (500W)



P-V CURVES OF PV MODULE (500W)



ELECTRICAL CHARACTERISTICS | STC*

Nominal Power Watt Pmax (W)**	485	490	495	500	505
Power Output Tolerance Pmax (%)	0~+3	0~+3	0~+3	0~+3	0~+3
Maximum Power Voltage Vmp (V)	42.70	42.90	43.10	43.30	43.50
Maximum Power Current Imp (A)	11.36	11.43	11.49	11.55	11.61
Open Circuit Voltage Voc (V)	51.00	51.20	51.40	51.60	51.80
Short Circuit Current Isc (A)	11.97	12.03	12.09	12.15	12.21
Module Efficiency (%)	20.34	20.56	20.76	20.97	21.17

^{*}STC (Standard Test Condition): Irradiance 1000W/m², Module Temperature 25°, AM 1.5 | ** Measuring tolerance: ±3%

ELECTRICAL CHARACTERISTICS | NMOT*

Maximum Power Pmax (Wp)	363.10	366.90	370.50	374.20	378.00
Maximum Power Voltage Vmpp (V)	39.90	40.20	40.30	40.50	40.70
Maximum Power Current Imp (A)	9.10	9.14	9.19	9.24	9.29
Open Circuit Voltage Voc (V)	47.80	48.00	48.10	48.30	48.50
Short Circuit Current Isc (A)	9.66	9.71	9.76	9.81	9.86

^{*}NMOT(Nominal module operating temperature):Irradiance 800W/m²,Ambient Temperature 20°, AM 1.5, Wind Speed 1m/s

ELECTRICAL CHARACTERISTICS

WITH 25% REAR SIDE POWER GAIN

Front Power Pmax/W	485	490	495	500	505
Total Power Pmax/W)	606	613	619	625	631
Vmp/V(Total)	42.80	43.00	43.20	43.40	43.60
Imp/A(Total)	14.16	14.24	14.32	14.40	14.48
SVoc/V(Total)	51.10	51.30	51.50	51.70	51.90
Isc/A(Total)	14.93	14.99	15.07	15.15	15.23

MECHANICAL DATA

Mono PERC Solar Cells Cells Orientation 150 (5x30)

Module Dimension 2176×1096×35 mm (With Frame)

Weight 29.5 kg

2.0 mm+2.0 mm, High Transmission, AR Coated Heat Strengthened Glass Glass

Junction Box IP 68, 3 diodes $4 \, mm^2$, $350 \, mm$ Cables Connectors MC4-compatible

TEMPERATURE RATING

NMOT	43°C±2°C
Temperature Coefficient of Pmax	-0.35%/°C
Temperature Coefficient of Voc	-0.29%/°C
Temperature Coefficient of Isc	0.05%/°C
Refer.Bifacial Factor	70±5%

WORKING CONDITIONS

1500 V DC Maximum System Voltage -40°C~+85°C **Operating Temperature** Maximum Series Fuse 25 A

5400 Pa / 2400 Pa Maxmum Load (snow/wind)

PACKAGING CONFIGURATION

Piece/Box	30
Piece/Container (40'HQ)	600
Piece/Container (with additional small package)	/

Please read safety and installation instructions before using this product. Subject to change without prior notice.